2016 Road Program

County Council Meeting August 4, 2016

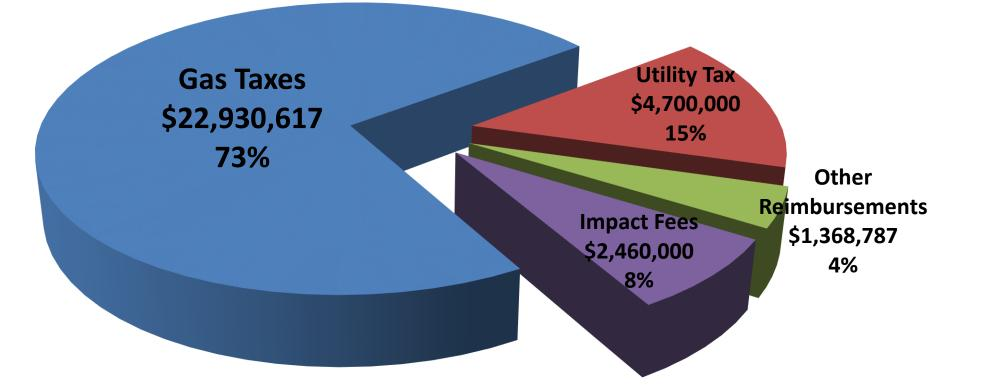
PUBLIC WORKS DEPARTMENT

John Angiulli Public Works Director

Gerald Brinton, P.E. County Engineer



FY 16/17 Revenue Sources



Total Revenues: \$31,459,404

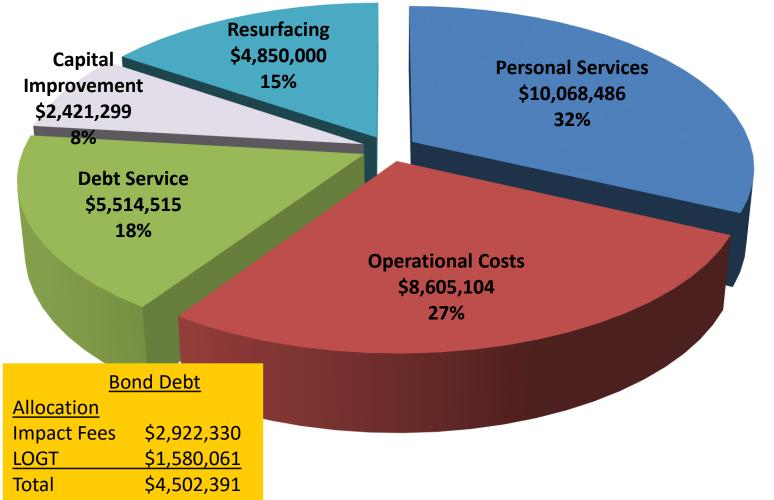
(without bond program and reserves)

County Transportation Assets

- **2,231** lane miles of roads (820 art/col;1411 local)
- **50 fixed bridges**
- **Two (2) bascule bridges**
- **2,724** acres of road right-of-way
- 275 miles of sidewalk
- 13 miles of guardrail
- **318 signalized intersections**
- **9,172 drainage structures**
- **261 retention ponds**
- **306 miles of roadside ditches**
- **1.0 million linear feet of pipe**
- 40,000 plus signs



FY 16/17 Expenses

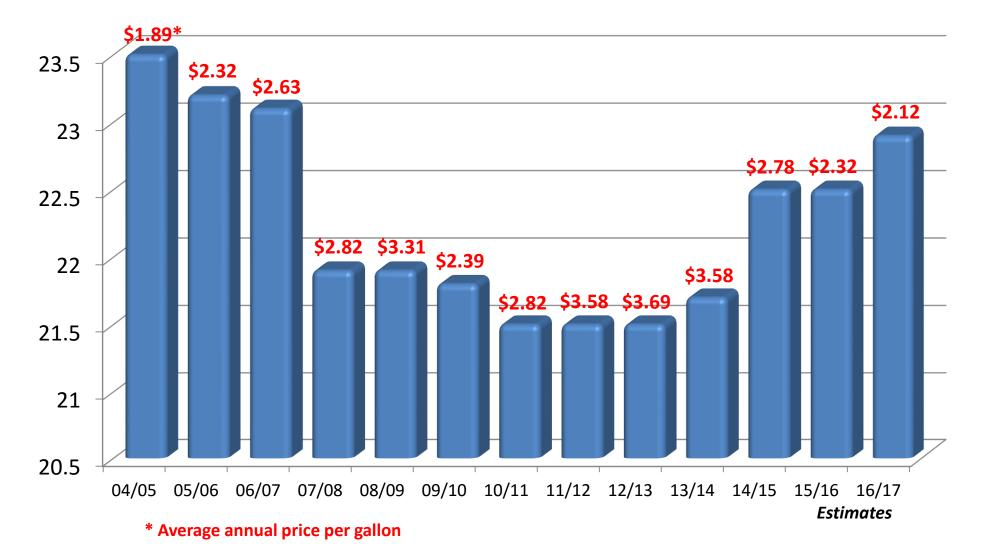


Bridge Maintenance Mowing Asphalt Repair Dirt Road Maintenance Tree/Vegetation Trimming Sidewalk Maintenance Shoulder/Roadside Ditch Maintenance Signs and Striping Storm System Maintenance **Retention Area Maintenance** Street Sweeping *Trouble Calls/Inspections* School Flasher Install/Maintenance *Ped Flasher Install/Maintenance* Signal Preventative Maintenance Signal Repair Signal Re-Timing Engineering and Design **Construction Management** Right-of-Way Acquisition Survey Traffic Studies and Planning

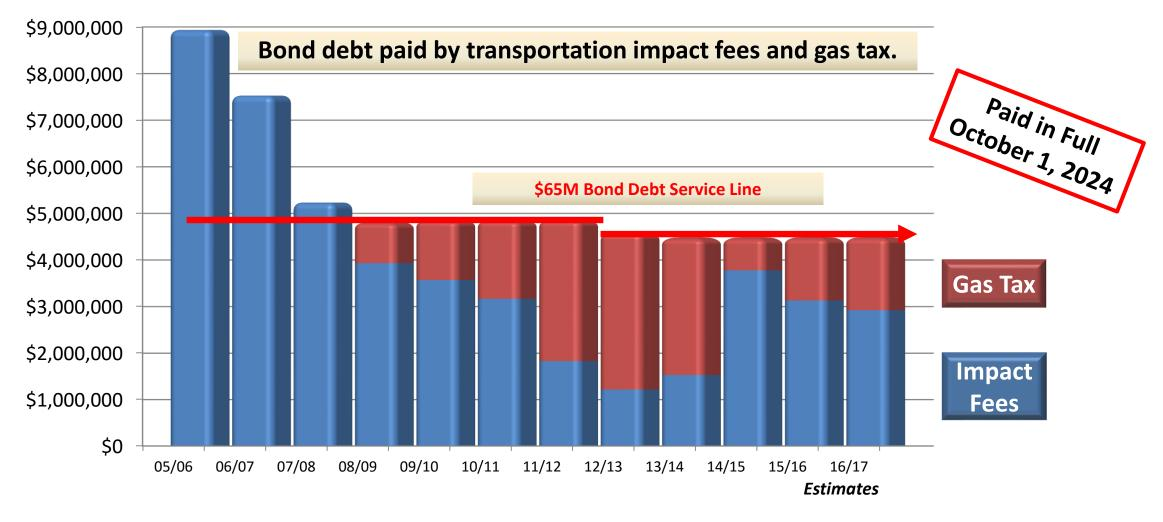
Total Expenditures: \$31,459,404

(without bond program and reserves)

Gas Tax Collections



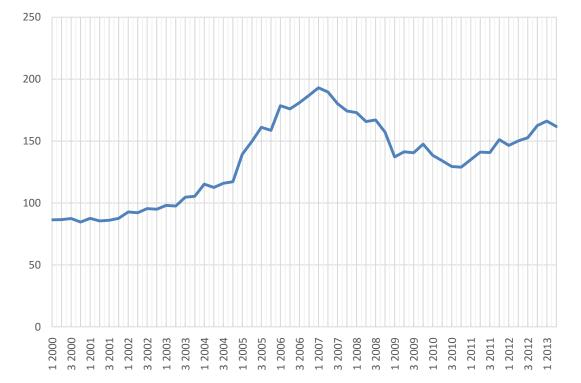
Road Program Bond Debt



* Impact fee moratorium July 1, 2011. Fees fully reinstated July 1, 2015.

Inflation Impacts

- Over the same twenty year period that fuel efficiency improved 12%, transportation costs grew by 60%!
- So for every \$1 fuel efficiency gains drained from gas tax funds, inflation drained \$3.50



Quarterly Moving Price Trends Report

Source: Florida Department of Transportation

Gas taxes funding roads

LEVEL	ТАХ	AMOUNT		
				Only the State Fuel
<u>Federal</u>				Sales Tax and SCETS
(Not Indexed)	Fuel Excise Tax	Gasoline - 18.4¢/gal		
		Gasohol - 18.4¢/gal		Tax are indexed for
		Diesel - 24.4¢/gal		inflation.
State (Distribut	ed to FDOT)			
(Indexed)	Fuel Sales Tax	All Fuels - 13.3¢/gal		
(Indexed)	SCETS Tax	Gas/Gasohol - 6.1¢ to 7.4¢/ga	al	
		Diesel - 7.4¢/gal		County 2017
State (Distribut	<u>ed to Local Gov'ts)</u>			County 2017
(Not Indexed)	Constitutional Fuel Tax	All Fuels - 2¢/gal		Legislative Issue
(Not Indexed)	County Fuel Tax	All Fuels - 1¢/gal		0
(Not Indexed)	Municipal Fuel Tax	All Fuels - 1¢/gal		
			\succ	Support indexing of
<u>Local</u>				all gas taxes
(Not Indexed)	Ninth-Cent Fuel Tax	Gas/Gasohol - 0 to 1¢/gal		U
		Diesel - 1¢/gal		distributed to local
(Not Indexed)	Local Option Fuel Tax	Gas/Gasohol - 0 to 11¢/gal		governments
		Diesel - 6¢/gal		0.0000000000000000000000000000000000000

Road Program Capital Investments (1)

	FY15/16 (Current Year)	<u>FY16/17</u>	<u>FY17/18</u>	<u>FY18/19</u>	<u>FY19/20</u>	<u>FY20/21</u>		<u>6-Yr Total</u>
LOGT	\$10.48M	\$11.80M	\$10.45M	\$15.75M	\$8.85M	\$8.85M	=	\$66.18M
Impact Fees	\$0.20M	\$1.05M	\$7.40M	0	0	0	=	\$8.65M
Bond (2)	0	\$2.10M	\$7.50M	\$1.95M	0	0	=	\$11.55M
Grant Funds	<u>\$52.53M(</u> 3)	<u>\$2.80M</u>	<u>0</u>	<u>0</u>	<u>0</u>	<u>0</u>	=	<u>\$55.33M</u>
All Funds	\$63.21M	\$17.75M	\$25.35M	\$17.70M	\$8.85M	\$8.85M	=	\$141.71M

(1) Capital investments include all non-maintenance type road & bridge improvements including countywide safety projects, new sidewalks & the annual road resurfacing program

(2) Depletes all gax tax revenue bond proceeds

(3) Includes \$44.14 M Federal Grant for Veterans Memorial Bridge Replacement

Daytona Beach

Orange Av Reconstruction - Nova Rd to Beach St

(Construction Underway by Daytona Bch)

Veterans Memorial Bridge Replacement
(Construction Underway)

Holly Hill

• LPGA Blvd 4 Laning - Jimmy Ann to Derbyshire (Construction Underway)

Port Orange

• S Williamson Ext - Airport Rd to Pioneer Trl

Partnership with Pioneer CDD (Construction Underway) \$1,660,000 (County) \$4,679,000 (State) \$44,142,000 (Federal)

\$1,500,000 (County) \$965,000 (State)

\$9,800,000 (County) \$5,500,000 (State) \$500,000 (City)

N Smyrna Beach

• Pioneer Trl at Turnbull Bay Rd

\$1,053,000 (Federal) \$369,000 (County)

Turnbull Bay Bridge Replacement

(Construction bids opened July 2016)

(Construction Completed July 2016)

\$5,426,000 (Federal) \$477,000 (County)

\$3 M shortfall (low bid of \$8.4 M)

Edgewater

• Park Ave 3 Laning - Old Mission Rd to Massey Ranch Bl (Design Contract Awarded)

Edgewater/N Smyrna Beach

• Tenth St 4 Laning - Myrtle Av to US 1

(Design at 90% Complete)

\$5,300,000 (County) \$2,800,000 (State)

\$3,000,000 (County)

Deltona

 Doyle Rd Paved Shldrs – Providence BI to Saxon BI (Advertised for Construction Bids) \$2,000,000 (Federal) \$320,000 (County)

- Howland Blvd 4 Laning Courtland Blvd to SR415 \$4,236,000 (County) (Under Construction) \$5,879,000 (State)
- Howland Blvd 4 Laning Providence BI to Elkcam BI \$13,100,000 (County) (Preparation of Design Consultant Scope of Services)

DeLand

• Orange Camp Rd 4 Laning - MLK Blvd to I-4

\$9,800,000 (County)

(Preliminary Design/Review of existing SJRWMD Permits Underway)

Beresford Rd Extension - Blue Lake Ave to Kepler Rd \$3,850,000 (County)

(Conceptual Design Underway)

Volusia County	Volusia County	5 Year Schedule													Year Costs in (\$1,000)					
FLORIDA	Road Program								(\$1,000)											
IMPACT FEE ZONE	1 - Northeast Volusia																			
				Current Year			FY 16/17			FY 17/18			FY 18/19			FY 19/20			FY 20/21	
Project	Section	Scope	ENG	R/W	CON	ENG	R/W	CON	ENG	R/W	CON	ENG	R/W	CON	ENG	R/W	CON	ENG	R/W	CON
LPGA Blvd Widening	Jimmy Ann Dr to E. of Derbyshire Rd LOGT	4 LN			1500															
7.8	" BOND																			
	" TRIP				752									1						
a de la companya de la	" CIGP				213									1						
	Daytona Bch Utilities	Utilities			606															
	Holly Hill Utilities	Utilities			167															
Orange Av - Reconst/Resurface	Nova Rd to Beach St LOGT	Reconstructi		Const	ructior	n Unde	rway													
	Pass through of grant to city CIGP																			
Veterans Memorial Bridge (Orange	Av) over Halifax River LAP	Replace Brid	ge		44142	Co	nstruc	tion L	Inderw	vay										
Williamson Blvd Extension	Airport Rd to Pioneer Trail LOGT	4LN	431								-									
	" TRIP		8	Const	ruction	n Unde	rway					4				or				
	City of PO - Mitigation credits											1 1								
Debt Service for Bonds	IMPACT				1894			1894			1894			1894			1894			1894
Debt Service for Bonds	LOGT				0			0			0			0			0			0
Loan Repayment for S. Williamson	Pioneer Tr to Airport Rd LOGT	4 LN			1000			1000			1000			1000	_		1000			1000
Blvd Extension	\$9.0M Principal in FY 14/15																			
<u>BOND</u> - Bond Funding <u>CBIR</u> - Community <u>IMPACT</u> - Road Impact Fee Funding <u>LAP</u> -	Budget Issue Request (State Funding) <u>CIGP</u> - County Incentive Grant Pr Local Agency Program (Federal Grant) <u>LOGT</u> - Local Option Gas Tax Fu		(18) 	Cost sharing ias Tax Fund		and the second second second	eloper Fundi ortation Reg		<u>D GRANT</u> entive Prog											

Volusia County	Volusia Co Road Prog															Year Costs in (\$1,000)							
IMPACT FEE ZON	E 2 - Southeast Volusia						-									_			-				
Project	Section	Fund	Scope	ENG	Current Year R/W	CON	ENG	FY 16/17 R/W	CON	ENG	FY 17/18 R/W	CON	ENG	FY 18/19 R/W	CON	ENG	FY 19/20 R/W	CON	ENG	FY 20/21 R/W	CON		
Pioneer Trail at Turnbull Bay Rd	Intersection	LAP	Intersection	Const	l truction	Comp	lete																
		LOGT																					
S. Atlantic Sidewalk & Drainage	Major to Marcelle	LOGT		Const	truction	Under	rway									-			.e	13			
Improvements	Gas Tax, Coastal, ECHO & Stormwater	Funding																	2				
Park Avenue	Old Mission Rd to Massey Ranch Blvd	LOGT		400			RO	W Donatio	on			2600											
Tenth St Widening	Myrtle Av to US 1	BOND	4 LN			0			1350														
		LOGT				0	°		3950			Ì											
		CBIR				0	·		2800					-									
Turnbull Bay Rd Bridge Replace	ment over Turnbull Creek	LAP	Replace Brid	ge		5426																	
		LOGT				477																	
Debt Service for Bonds		IMPACT				496			250			300			458			496		a) 20	496		
Debt Service for Bonds		LOGT				0			246			196			38			0			1		

Volusia County	Volusia Cou Road Progra								1.1	556 - 2595.	'ea edu		•			Y	ear Co (\$1,0		in		
IMPACT FEE ZON	IE 3 - Southwest Volusia																				
		No. 1 and 1			Current Year			FY 16/17			FY 17/18			FY 18/19			FY 19/20			FY 20/21	
Project	Section	Fund	Scope	ENG	R/W	CON	ENG	R/W	CON	ENG	R/W	CON	ENG	R/W	CON	ENG	R/W	CON	ENG	R/W	CON
Doyle Road	Providence Blvd to Saxon Blvd	LAP	Paved Shidra	s		2000															
		LOGT				320															
Howland Blvd Widening	Courtland Blvd to N of SR415	BOND	4 LN	Const	truction	Under	way		3						X						
200		TRIP									-								1.1		
ELAN	3 Laning of Ft Smith east & west of Howland	CITY																			
Howland Blvd Widening	Providence Blvd to Elkcam Blvd	BOND		0			750	0			2500	0			1950	Candid	ate Proj	ect for T	RIP or C	IGP gra	int
*		LOGT										0			7900			1000			
Debt Service for Bonds		МРАСТ				350			300			400	li di		500			600			470
Debt Service for Bonds		LOGT				1408	5)	S	1458		· · · · · · · · · · · · · · · · · · ·	1358	20	i e	1258		-	1158	65		1288

Volusia County	Volusia County Road Program										t Sc	100 A.R.	'ea edi		•			Y	ear Co (\$1,0		in
IMPACT FEE ZONI	E4 - Northwest Volusia																				
					Current Yea	ç 👘		FY 16/17			FY 17/18			FY 18/19			FY 19/20			FY 20/21	
Project	Section	Fund	Scope	ENG	R/W	CON	ENG	R/W	CON	ENG	R/W	CON	ENG	R/W	CON	ENG	R/W	CON	ENG	R/W	CON
Orange Camp Rd Widening	MLK Blvd to W of I-4	IMPACT	4 LN	100			700				4000 Candidate Project for TRIP or CIG							CIGP grant			
	(Includes Frontage Rd stubout)	BOND		0			0		0			5000							(A) (2)		
Beresford Ave Extension	Blue Lake Ave to Kepler Rd	IMPACT	New 2LN	100			150	200				3400									
Debt Service for Bonds		IMPACT				361			361			361		1 V.	361			361			361
	nity Budget Issue Request (State Funding) <u>CIGP</u> - Count <u>\P</u> - Local Agency Program (Federal Grant) <u>LOGT</u> - Loca	24	1976 B	18 18 Tay	100	10. 19728	120	200	-73 V2	E <u>D GRANT</u> :entive Pro											

Volusia County Road Program											ea edu)			Ye	ear C (\$1,0		in
,			Current Year			FY 16/17			FY 17/18			FY 18/19			FY 19/20			FY 20/21	
Project Fund	Scope	ENG	R/W	CON	ENG	R/W	CON	ENG	R/W	CON	ENG	R/W	CON	ENG	R/W	CON	ENG	R/W	CON
Advanced Engineering & Permitting LOGT		500			500			500			500			500			500		
Advanced Right-of-Way Acquistion LOGT			500			500			500			500			500			500	
Major Bridge Repairs LOGT		50		200	50		200	50		200	50		200	50		200	50		200
Countywide Sidewalks (to be determined) ONE				250			250			250	174		250	16		250			250
Resurfacing (annual contract) ONE				4000			4000			4000			4000			4000			4000
" LOG				850			850			850			850			850			850
Railroad Crossings LOG				100			100			100			100			100			100
Safety Projects, county wide (to be determined) LOG		1		1000			1500			1500			1500			1500			2500